

### 

### Key Indices Update

Indices	Close	Change (%)
Nifty	24141.30	ע 0.03
Sensex	79496.15	0.01 7
Midcap	55853.75	ע 88.0
Smallcap	18225.15	الا 1.20

#### **Trend Strength Indicator**

Nifty 50 Stocks above	NSE Advance /
200 EMA	Decline
32	895 <mark>/1949</mark>

#### Key Data

Data	Current	Previous
Dow Jones	44,285.4	44,031.4
U.S. Dollar Index	105.50	104.98
Brent Crude (USD/BBL)	71.86	73.75
US 10Y Bond Yield (%)	4.33	4.31
India 10Y Bond Yield (%)	6.83	6.83

#### Sectoral Data

Sector	Close	Change (%)
BANKNIFTY	51,876.75	0.61 7
NIFTYAUTO	23,729.45	ע 0.32
NIFTYENERGY	38,247.45	ע 0.41
NIFTYFINSRV	25,927.50	0.56 7
NIFTYFMCG	57,843.95	لا 88.0
NIFTYIT	42,590.30	1.28 7
NIFTYMEDIA	1,935.15	ע 1.30
NIFTYMETAL	9,216.25	ע 1.00
NIFTYPHARMA	22,344.25	لا 88.0
NIFTYREALTY	966.2	ע 0.15

#### Flls F&O Data

Sector	Buy/Sell	Change in OI
Index Futures	335.48	0.42%
Index Options	-15268.00	4.54%
Stock Futures	-2425.78	-0.19%
Stock Options	-2448.61	8.33%

#### Fll & Dll Cash Segment (₹ in cr)

Category	Amount	MTD	YTD
FII	-2306.88	-22301	-227463
DII	2026.63	14293	152187

				NOVEMBER 12, <b>2024</b>
Fundamento	al			Refer Page 02
Stock for Investment				
Stock Name	Sector	*CMP (₹)	^TP (₹)	Upside
HDFCBANK	Bank	1,764	2,008	13.8%
			*C	MP as on Nov. 11, 2024

#### **Top News**

- L&T Technology Services (LTTS) has signed a definitive agreement to acquire Intelliswift, a Silicon Valley-based software product development and platform engineering company.
- + CAMS and KFintech have formed a joint venture to operate MF Central, a platform providing investors with a single access point to transact in mutual funds across multiple fund houses.

**Technical** 

Refer Page 03-04

- + NIFTY experienced volatility and closed nearly flat amid mixed signals.
- + **Major Sectoral outlook:** IT the only positive gainer while all others closed in red.
- + Meanwhile, **traders are advised to adopt a hedged approach** with a focus on selective stock picking.
- + Stock of the day POWERGRID.

## Derivatives

Refer Page 05-06

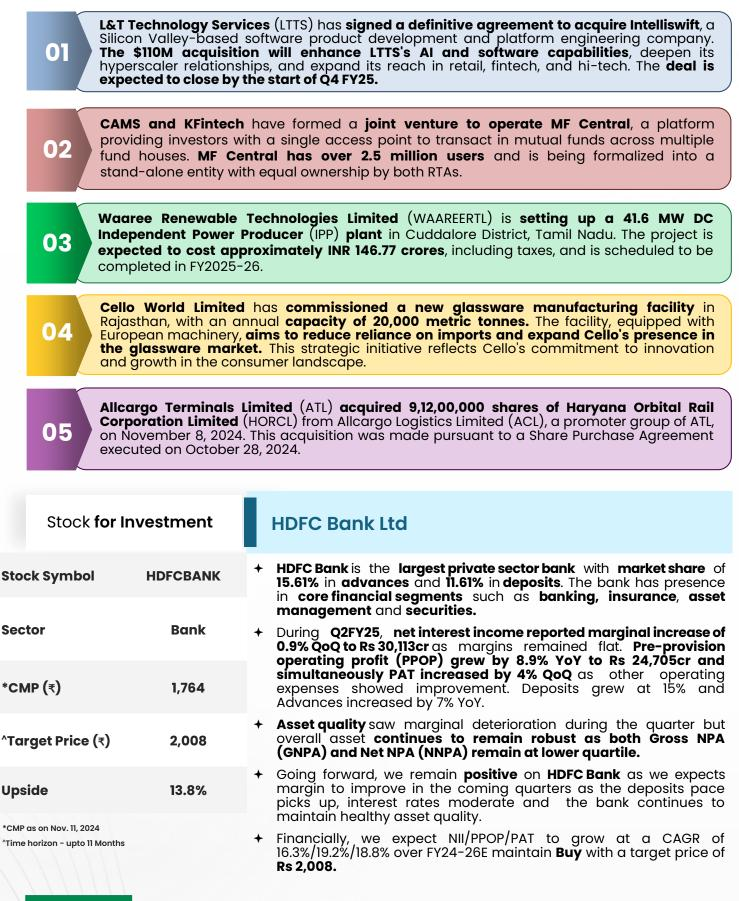
- + We saw a **reduction in OI** for both Nifty and Banknifty by **0.20%** and **1.90%**.
- + Fall in IV was seen in both the indices; Nifty at 12.9 and Banknifty at 14.9.
- + FIIs remained **sellers in Stock futures** worth INR 2426 cr, whereas they were **buyers in index futures** worth INR 335 cr.
- + Shorts formed in names like **AARTIIND**, **ASIANPAINT**, **JUBLFOOD**, **& SHREECEM**.
- + Long formations seen in PNB, PIIND, BEL & HINDALCO.



Market Radiance

**Fundamental** 

## Top News







# **Technicals**

## Consolidation to continue. Focus on stock selection

NIFTY	S1	S2	RI	R2
24141.30 🎽 6.90 (0.03%)	24000	23800	24325	24500
Technical Chart : Daily		_		
NIFTY	21000 Cr	nearly fla + Major S positive g red. + Absence NIFTY mo + In the me selective hedged c	t amid mixed sig ectoral Outloo gainer, while all of follow-up bur <b>iy remain range</b> eantime, traders	<b>k:</b> IT the only others closed in ying; as a result,

BANKNIFTY	S1	S2	RI	R2
51876.75 🛪 315.55 (0.61%)	51400	51100	52200	52600

N

0



- + Banknifty has formed an inside bar with shadows on either side denoting a lackluster move.
- Trading lower to rising channel, but the + good part is sustaining above 100EMA levels.
- Previously, after giving a breakout over 100EMA, **mild reversal retracement was** + seen with extended consolidation.
- + BANKNIFTY likely to trade in a range of 51000 -52500.
- Traders are recommended to stay light and + maintain both positions sides, consolidation is most likely.

24:AM

J

J

A

S



Market Radiance

## **Technical**

Stock of the day	Recom.	СМР (₹)	Range*	SL	Target
POWERGRID	BUY	331	329-332	320	346



	Name	Price	Price %
	BORORENEW	500.60	7.16 7
ap	JSWENERGY	739.75	3.89 7
Midcap	EIHOTEL	373.00	3.84 7
-	SONATSOFTW	590.05	ע 4.81
	EQUITASBNK	64.74	ב 5.67

**Bullish Charts** 

Momentum Stocks

Name	Price	Price %
BIOCON	348.20	8.37 7
PFC	480.40	6.90 7
POWERGRID	330.25	4.43 7
MANAPPURAM	156.50	4.08 7
NAUKRI	7940.00	3.73 7

Name	Price	Price %
HCLTECH	1865.20	1.51 7
COFORGE	8069.35	1.45 7
TECHM	1705.00	1.41 7
FEDERALBNK	207.95	0.57 7
BEL	299.35	0.54 7

- + POWERGRID volume delta denotes positive momentum.
- + Stock continuously traded in a **steady uptrend.** A mild correction was seen testing its major supports.
- + The day price action suggests rigid **bounce** from the over-sold zones and closed with positive bias.
- + Support at 200 EMA formed a double bottom and rebounded from the same levels.
- Stock likely to stay positive and momentum to continue above 100 EMA, i.e., 325 level.

Name	Price	Price %	-
BIOCON	348.20	8.37 7	Rang Br
TECHM	1705.00	1.41 7	ge Bre reakd
IPCALAB	1529.15	لا 1.89	reak
GODREJCP	1219.65	ע 2.51	reakout/ down
UPL	513.30	لا 7.94	

Name	Price	Price %	Тор
ASIANPAINT	2547.20	ע 8.03	J
UPL	513.30	ע 7.94	F&O
AARTIIND	439.80	ע 7.29	
BRITANNIA	5405.00	ע 5.95	Losers
ATUL	7493.00	ע 4.98	Ľ

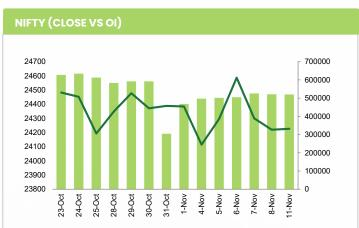
Name	Price	Price %	_
ASTRAL	1714.80	4.14 🛛	Bearish
AUROPHARMA	1286.65	¥ 3.08	_
HINDCOPPER	272.85	2.88 🛛	Charts
CIPLA	1549.80	ע 2.69	rts
GODREJCP	1219.65	ע 2.51	



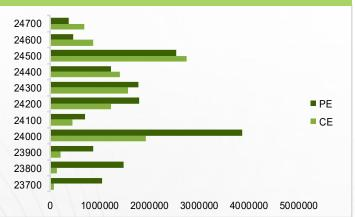
## **BENCHMARK INDICES LIKELY TO TRADE IN A RANGE. AVOID FRESH LONG POSITIONS!**

Nifty	
Nifty	24226.30
OI (In contracts)	519937
CHANGE IN OI (%)	-0.20
PRICE CHANGE (%)	0.03
IMPLICATION	SHORT COVERING

- Nifty futures closed below the VWAP of 24,250 with OI reduction of 0.20%. Fall in IV was seen now at 12.9 and PCR – OI remain at 0.91.
- + After facing resistance around 24,400, the benchmark closed the session flat. Futures open interest remained mostly unchanged. Most sectors traded mixed, with Media and Healthcare seeing the largest losses. Looking forward, 24,100-24,000 is the immediate support zone, and a decisive close below this level could signal further downside. For now, it's wise to stay cautious and wait for clearer direction.



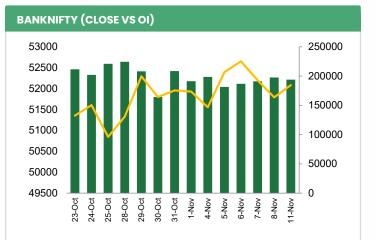
**NIFTY OPTION CHAIN** 

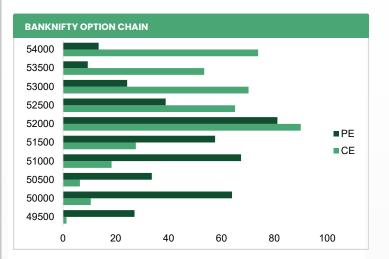


## Banknifty

Banknifty	52082.20
OI (In lakhs)	193881
CHANGE IN OI (%)	-1.90
PRICE CHANGE (%)	0.60
IMPLICATION	SHORT COVERING

- Banknifty futures closed above the VWAP of 51996 with OI reduction of 1.90%. Fall in IV was seen now at 14.9 and PCR – OI rose to 0.86.
- Extending its gains, Banking Index ended the session gaining around 300 points. Marginal addition in OI was seen. Barring BANDHANBANK & AUBANK, all majors ended in green. We maintain our Positive view in the Index & anticipate it to witness 52,600 levels in the near term. One should be Aligned with that keeping Stop at 51,700.





# RELIGARE | BROKING

## Market Radiance lick : Read : Repeat

## **Derivatives**

lup	Symbol	Price	Price %	ОІ	OI %
	PIIND	4607.55	0.8	9989	8.3
Long Buildup	IDFCFIRSTB	66.51	1.1	57042	3.5
ng B	HINDALCO	657.85	0.9	38711	3.0
Ŀ	BEL	300.65	0.8	46642	2.4
	PNB	105.51	0.3	38845	2.0
	Symbol	Price	Price %	OI	OI %
dn	AARTIIND	440.5	-7.5	22955	19.4
uilo	ASIANPAINT	2537.7	-8.3	75622	16.5
Short Buildup	JUBLFOOD	603.75	-0.6	14366	10.0
Shc	DEEPAKNTR	2620.75	-2.4	5647	9.5

24317.9

-0.8

14130

9.4

### **Stock Dynamics**

- BEL has taken a reversal from its support of 290 after + its fall with OI addition of 2.4%.
- AARTIIND continued to drift lower with OI addition of + 19.4%. The immediate support for the stock lies at 425.
- + JUBLFOOD plunged sharply with OI addition of 10%. Avoid fresh longs as we may see further downside.
- ŧ PNB has taken a reversal from its support of 95 with OI addition 2%.
- + ASIANPAINT saw a trending session with OI addition 16.5%. Major support for the stock lies at 2500.
- SHREECEM broke below previous support of 24400 with + OI addition of 9.4%.
- HINDALCO saw a solid rebound after testing its support + zone with OI addition of 3%. Fresh longs only above 665.

Symbol	Price	Price %	OI	OI %
INDUSINDBK	1064.3	0.7	89519	-0.7
INFY	1862.9	1.6	114785	1.3
JSWSTEEL	x	-2.1	37227	-1.0
KOTAKBANK	1747.6	-0.3	107809	0.9
LT	3635.7	-0.8	111461	-1.0
M&M	2935.7	-1.5	126461	-1.6
MARUTI	11406.6	0.8	63219	-2.0
NTPC	394.3	-1.1	76256	2.7
NESTLEIND	2280.1	-0.8	40285	0.6
ONGC	256.4	-1.7	59423	1.4
POWERGRID	326.0	4.4	54304	0.7
RELIANCE	1278.6	-0.8	340094	0.6
SBILIFE	1572.1	-0.3	26450	0.7
SHRIRAMFIN	3012.6	-0.2	54246	1.9
SBIN	851.2	0.6	159251	-3.6
SUNPHARMA	1801.7	-0.5	49133	0.4
TCS	4205.9	1.2	80756	-1.0
TATACONSUM	980.1	-1.5	26803	3.6
TATAMOTORS	808.2	-0.1	181014	1.5
TATASTEEL	145.2	-2.0	51530	2.3
TECHM	1706.4	1.4	19088	-3.5
TITAN	3212.2	0.6	63103	-3.5
TRENT	6496.3	2.9	43952	-0.6
ULTRACEMCO	11004.6	-0.8	50706	0.2
WIPRO	575.9	0.9	28778	0.7

SHREECEM

Symbol	Price	Price %	OI	OI %
ADANIENT	2915.5	-0.6	68873	0.2
ADANIPORTS	1349.4	-1.1	67928	-0.8
APOLLOHOSP	7184.5	-3.4	15578	-3.1
ASIANPAINT	2537.7	-8.3	75622	16.5
AXISBANK	1174.0	0.8	96655	-1.6
BAJAJ-AUTO	9922.1	0.0	33534	-1.1
BAJFINANCE	6797.8	-1.7	76603	2.5
BAJAJFINSV	1724.7	-1.0	21055	-1.3
BEL	300.7	0.8	46642	2.4
BPCL	313.5	0.6	36569	0.9
BHARTIARTL	1567.3	-0.6	102604	1.7
BRITANNIA	5448.7	-5.7	29726	8.1
CIPLA	1558.9	-2.5	38923	3.5
COALINDIA	423.5	-0.5	60174	0.5
DRREDDY	1288.4	0.5	15327	0.9
EICHERMOT	4798.3	-0.2	22493	0.0
GRASIM	2528.5	-1.1	35291	2.1
HCLTECH	1869.5	1.6	36493	0.5
HDFCBANK	1769.6	0.7	278285	-0.5
HDFCLIFE	706.3	-0.5	17242	-1.1
HEROMOTOCO	4756.1	-0.2	35535	-0.1
HINDALCO	657.9	0.9	38711	3.0
HINDUNILVR	2495.4	-0.7	52088	-0.9
ICICIBANK	1274.2	0.8	127995	1.3
ITC	477.7	-0.4	71501	-1.5

Religare Broking Ltd.



## Market Radiance Click : Read : Repeat

# **Research Team**

Name	Email ID
Ajit Mishra	ajit.mishra@religare.com
Abhijeet Banerjee	abhijeet.banerjee@religare.com
Gaurav Sharma	gauravsharma2@religare.com
Ashwani Harit	ashwani.harit@religare.com
Divya Parmar	divya.parmar@religare.com
Vinay Kalani	vinay.kalani1@religare.com
Aniket Varshney	aniket.varshney@religare.com



# Market Radiance

# Disclaimer

Before you use this research report, please ensure to go through the disclosure inter-alia as required under Securities and Exchange Board of India (Research Regulations, 2014 and Research Disclaimer at the following link: https://www.religareonline.com/disclaimer Analysts)

#### Specific analyst(s) specific disclosure(s) inter-alia as required under Securities and Exchange Board of India (Research Analysts) Regulations, 2014 is/ are as under:

Statements on ownership and material conflicts of interest, compensation- Research Analyst (RA) [Please note that only in case of multiple RAs, if in the event answers differ inter-se between the RAs, then RA specific answer with respect to questions under F(a) to F(j) below, are given separately]:

S. No.	Statement		wer
		Yes	No
	I/we or any of my/our relative has any financial interest in the subject company? [If answer is yes, nature of Interest is given below this table]		No
	I/we or any of my/our relatives, have actual/beneficial ownership of one percent. or more securities of the subject company, at the end of the month immediately preceding the date of publication of the research report or date of the public appearance?		No
	I/we or any of my/our relative, has any other material conflict of interest at the time of publication of the research report or at the time of public appearance?		No
	I/we have received any compensation from the subject company in the past twelve months?		No
	I/we have managed or co-managed public offering of securities for the subject company in the past twelve months?		No
	I/we have received any compensation for brokerage services from the subject company in the past twelve months?		No
	I/we have received any compensation for products or services other than brokerage services from the subject company in the past twelve months?		No
	I/we have received any compensation or other benefits from the subject company or third party in connection with the re- search report?		No
	I/we have served as an officer, director or employee of the subject company?		No
	I/we have been engaged in market making activity for the subject company?		No

[Please note that only in case of multiple RAs and if the answers differ inter-se between the RAs, then RA specific answer with respect to questions under F(a) to F(j) above, are given below]

SS. No.	Name(s) of RA.	Signatures of RA	Serial Question of question which the signing RA needs to make a separate declaration / answer	Yes	No

Copyright in this document vests exclusively with RBL. This information should not be reproduced or redistributed or passed on directly or indirectly in any form to any other person or published, copied, in whole or in part, for any purpose, without prior written permission from RBL. We do not guarantee the integrity of any emails or attached files and are not responsible for any changes made to them by any other person.

No representations are being made about the performance or activities unless accompanied by data regarding performance, disclosures of all the risk factors, etc. and disclaimer that "Such representations are not indicative of future results